

Daily Derivatives & Market Report

CONTENTS

Page No.	Particulars
2	Market Summary
3	Nifty Futures – Derivatives Snap
4	Bank Nifty Futures – Derivatives Snap
5	Activity in Nifty Options
6	What do Nifty Technical suggest
7	Derivative Analysis
8	Disclaimer

Index Trend Analysis

Pivot(Daily)	Close	R2	R1	Pivot	S1	S2	Daily	Weekly	Monthly
Nifty	9508	9508	9508	9508	9508	9508	Buy	Buy	Buy
Sensex	30750	31073	30912	30632	30470	30191	Buy	Buy	Buy
Nifty Futures	9510	9608	9559	9469	9420	9329	Buy	Buy	Buy
Bank Nifty	23151	23151	23151	23151	23151	23151	Buy	Buy	Buy
CNX IT	10742	10742	10742	10742	10742	10742	Buy	Buy	Sell



Market Summary

Domestic Indices	Close	Points	% Chg
SENSEX	30750.0	448.4	1.48
NIFTY	9509.7	149.2	1.59
MIDCAP	14227.0	189.3	1.35
SMLCAP	14848.7	292.2	2.01
BSEFMC	9841.8	34.87	0.36
AUTO	23496.8	420.2	1.82
POWER	2203.6	14.10	0.64
REALTY	1967.6	38.74	2.01
BSE IT	10368.7	234.6	2.32
BANKEX	26290.9	720.6	2.82
OILGAS	13912.6	181.4	1.32
METAL	11038.1	191.9	1.77

Currency Futures	Close	Pre. Pts	% Chg
29-May-16 EUR-INR	72.58	72.48	0.15
29-May-16 USD-INR	64.62	64.76	-0.24
29-May-16 GBP-INR	83.79	84.02	-0.25
29-May-16 JPY-INR	57.85	57.94	-0.19

Advance/ Decline	Adv	Dec	Un Ch.
NSE	1237	424	96
BSE	1877	806	146

FII/DII Capital Mkt*	Buy	Sell	Net
FII	9072	8483	589
DII	4990	5227	(236)

*NOTE: - FII AND DII data figure is provisional

Market Commentary

The May series futures and options expiry session turned out to be a action-packed event for the Indian equity indices, as they staged a smart intraday rally and even went ahead to conquer the psychological 9,500 (Nifty) and 30,700 (Sensex) levels. Investors continued to build hefty positions across the board as sentiments got a boost after Cabinet approved dismantling of the two-decade-old Foreign Investment Promotion Board (FIPB) and defined a new mechanism to approve overseas investment applications and hasten fund flows. The move will avoid the need for multiple clearances. It also approved the much-awaited strategic partnership policy for defence manufacturing and a new government procurement policy that will give preference to local goods. Besides, fresh spell of buying by foreign investors who were net sellers for several sessions, further recovery in the rupee, and roll over of position in F&O market, also contributed to the gains.

On the global front, Asian markets ended higher on Thursday after the US Federal Reserve signalled a cautious approach to future rate hikes and the reduction of its \$4.5 trillion of bond holdings. Investors are looking ahead to an OPEC meeting later in the day, which is widely expected to extend output cuts. Japanese market edged higher after the yen weakened in Asian trade, while a surge in index-heavyweights such as SoftBank supported sentiments. Meanwhile, European shares opened higher, but quickly dipped into negative territory.

Market Turnover & FII Derivative Data

Market TO	Current	Previous	Net%
BSE CASH	3399	3833	(11)
NSE CASH	35128	27371	28
NSE FO	1261109	886113	42

FII Derivatives	Buy	Sell	Net
Ind. Futures	8506	8135	371
Ind. Options	74678	72635	2043
Stk. Futures	31100	30973	128
Stk. Options	4300	4073	227



Nifty Futures

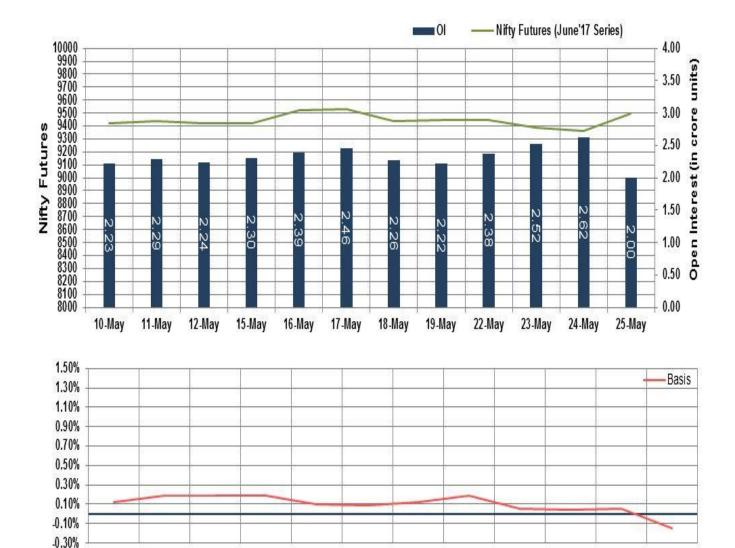
10-May

11-May

12-May

15-May

16-May



Friday, May 26, 2017 3

17-May

18-May

19-May

22-May

23-May

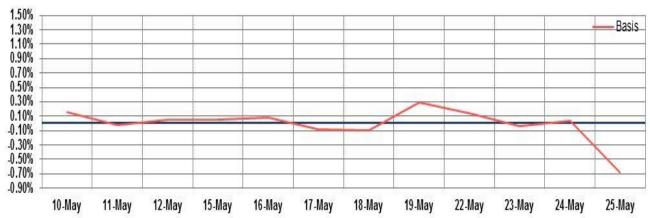
24-May

25-May

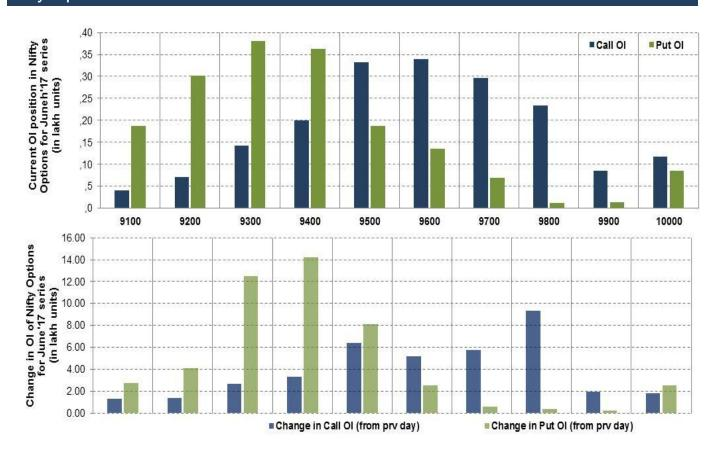


Bank Nifty Futures





Nifty Options

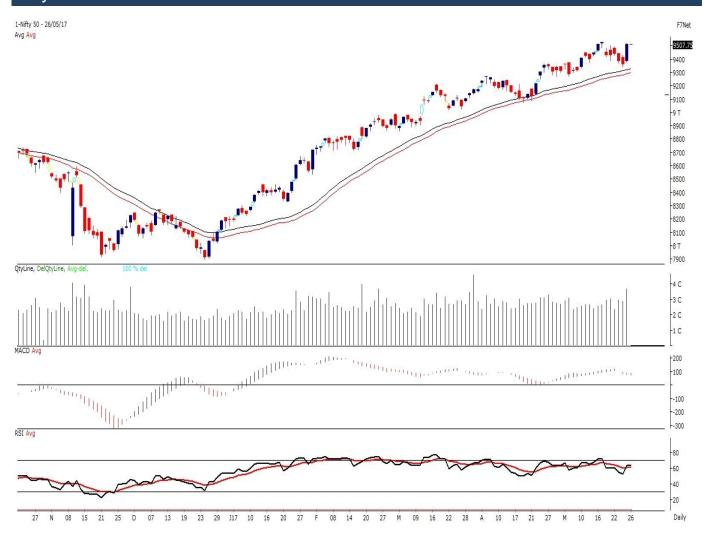


Note – Change in OI of Nifty Options refers to change from previous trading day Source-NSE, SIHL Derivatives Research (Institutional Equities)

- → Among Nifty calls 9,600 SP from the May month expiry was the most active call with an addition of 0.52 million in open interest.
- → Among Nifty puts, 9,300 SP from the May month expiry was the most active put with an addition of 1.25 million open interests.
- → The maximum OI outstanding for Calls was at 9,600 SP (3.39mn) and that for Puts was at 9,300 SP (3.81mn).



Nifty Technical & Indices Levels



Nifty Cash prices have settled at 9509.7 down by 1.59% from its previous close. On the upper side it has resistance of 9550 and 9600 levels, while lower side it has support of 9450 and 9400 levels. Intraday traders should be cautious and take position accordingly.

Fresh Longs ↑ Open Interest ↑ Pr					
Script	Prev. OI	Cur. OI	% Chg. OI	LTP	Price % Chg
-	-	-	-	-	-
-	-	-	-	-	-
-	-	-	-	-	-
-	-	-	-	-	-
Short-Covering → Open Interest	Price				
Script	Prev. OI	Cur. OI	% Chg. OI	LTP	Price % Chg
TV18BRDCST	37,944,000	6,970,000	-81.63	35.75	7.36
BAJAJFINSV	143,875	26,375	-81.67	3994.30	0.97
PIDILITIND	1014000	175000	-82.74	740.05	2.58
JPASSOCIAT	107780000	17272000	-83.97	11.35	22.04
Fresh Shorts ↑ Open Interest ↓ P	rice				
Script	Prev. OI	Cur. OI	% Chg. OI	LTP	Price % Chg
-	-	-	-	-	-
-	-	-	-	-	-
-	-	-	-	-	-
-	-	-	-	-	-
Long Unwinding ◆ Open Interest	→ Price				
Script	Prev. OI	Cur. OI	% Chg. OI	LTP	Price % Chg
DRREDDY	1,327,400	371,000	-72.05	2427.40	-3.68
CASTROLIND	3,659,600	1,012,200	-72.34	414.30	-0.97
MCDOWELL-N	1,213,750	312,500	-74.25	1996.50	-0.62
BRITANNIA	178,400	44,800	-74.89	3520.00	-0.46

Disclaimer:

The Information provided by SMS or in newsletter or in any document has been prepared by Shah Investor's Home Ltd (SIHL). The Information provided by SMS or in newsletter does not constitute an offer or solicitation for the purchase or sale of any financial instrument or as an official confirmation of any transaction. The information contained herein is from publicly available data or other sources believed to be reliable, but we do not represent that it is accurate or complete and it should not be relied on as such. SIHL or any of its affiliates/ group companies shall not be in any way responsible for any loss or damage that may arise to any person from any inadvertent error in the information contained in this report or SMS. This Information provided by SMS, reports or in newsletter is provided for assistance only and is not intended to be and must not alone be taken as the basis for an investment decision. The user assumes the entire risk of any use made of this information. Each recipient of this Information provided by SMS, report or in newsletter should make such investigation as it deems necessary to arrive at an independent evaluation of an investment in the securities of companies referred to in this information provided by SMS, report or in newsletter (including the merits and risks involved), and should consult his own advisors to determine the merits and risks of such investment. The investment discussed or views expressed may not be suitable for all investors. This information is strictly confidential and is being furnished to you solely for your information.

The information should not be reproduced or redistributed or passed on directly or indirectly in any form to any other person or published, copied, in whole or in part, for any purpose. The information provided by report or SMS is not directed or intended for distribution to, or use by, any person or entity who is a citizen or resident of or located in any locality, state, country or other jurisdiction, where such distribution, publication, availability or use would be contrary to law, regulation or which would subject SIHL and affiliates/ group companies to any registration or licensing requirements within such jurisdiction. The distribution of this Information provided by SMS or in newsletter in certain jurisdictions may be restricted by law, and persons in whose possession this Information provided by SMS or in newsletter comes, should inform themselves about and observe, any such restrictions. The information given or Information provided by SMS, report or in newsletter is as of the date of the issue date of report or the date on which SMS provided and there can be no assurance that future results or events will be consistent with this information. This information is subject to change without any prior notice. SIHL reserves the right to make modifications and alterations to this statement as may be required from time to time. However, SIHL is under no obligation to update or keep the information current.

Nevertheless, SIHL is committed to providing independent and transparent recommendation to its client and would be happy to provide any information in response to specific client queries. Neither SIHL nor any of its affiliates, group companies, directors, employees, agents or representatives shall be liable for any damages whether direct, indirect, special or consequential including lost revenue or lost profits that may arise from or in connection with the use of the information. Past performance is not necessarily a guide to future performance. The disclosures of interest statements incorporated in the Information provided by SMS, report or in newsletter are provided solely to enhance the transparency and should not be treated as endorsement of the views expressed in the report. The analyst for this report certifies that all of the views expressed in this report accurately reflect his or her personal views about the subject company or companies and its or their securities, and no part of his or her compensation was, is or will be, directly or indirectly related to specific recommendations or views expressed in this report.

About Us:

Shah Investor's Home Ltd (SIHL) is an ISO 9001:2008 Certified financial Services Company established in 1994 at Ahmadabad, Gujarat. Customer satisfaction is guaranteed through our diversified product portfolio, professional management and customer first attitude. SIHL was the first broking house in Gujarat with membership in National Securities Depository Ltd (NSDL) and was the first broking name providing services in NSE F&O in Ahmedabad. Today, SIHL ranks among the top most players in Gujarat in retail stock broking area with 45 branches, 350 franchisee across India and providing service to more than 1,25,000 clients.